

BRÜEL & KJÆR[®] Acoustic Analysis Software

PULSE Sound Power in Reverberation Rooms Type 7884

PULSE[™] Sound Power in Reverberation Rooms Type 7884 is software for determining sound power based on the standards ISO 3741, ISO 3743-1, ISO 3743-2 and ISO 9295.

Laboratory reverberation rooms as described in ISO 3741 are particularly suitable when performing precision grade tests on comparatively small machines when the sound emitted is predominantly steady in character.

Special reverberation rooms constructed to fulfil the requirements of ISO 3743-2 are less expensive than the laboratory reverberation rooms described in ISO 3741. The methods described in ISO 3743-2 provide measurements of engineering grade, particularly suitable for direct measurement of A-weighted sound power levels of a series of small noise sources.

The hard-walled test rooms as described in ISO 3743-1, are used for engineering grade measurements. Most ordinary, unfurnished rooms without special acoustical treatment comply with the requirements of this standard.



Uses and Features

Uses

- · To declare the sound power emitted under defined conditions
- To verify the declared values (legislation, voluntary awards)
- To compare the noise emitted by machinery and equipment of various types and sizes (for example, when benchmarking, or in engineering work, when developing quieter products)

Features

- Comprehensive solutions for determining sound power levels according to ISO 3741, ISO 3743-1 and ISO 3743-2
- Solution for determining sound power levels according to ISO 9295 (complementing the ISO 3741 method)
- Interactive measurement setup and information windows to guide you through the measurement process
- Measurement data and results can be conveniently saved to familiar Microsoft[®] Excel[®] workbooks for customized reporting and further post-processing
- Scalable solution

PULSE template for reverberation rooms

Type 7884 includes a dedicated PULSE LabShop template that enables the determination, storage and reporting of the sound power of noise sources operating in reverberant test environments, using measurement and calculation procedures based on ISO 3741, 3743-1 and 3743-2. The similarities between the standards are reflected in the template and all results can be exported to $Microsoft^{(B)}$ Excel^(B) for report generation.

PARAMETER	ISO 3741 PRECISION	ISO 3743-1 ENGINEERING	ISO 3743-2 ENGINEERING
Test environment	Reverberation room	Hard-walled room	Special reverberation room
Criterion for suitability of test environment	Room volume and reverberation time to be qualified	Volume > 40 m ³ Absorption coeff. < 0.20	70 m ³ < Volume < 300 m ³ 0.5 s < Tnom < 1 s
Volume of sound source	Preferably: <2% of test room volume	Preferably: <1% of test room volume	Preferably: <1% of test room volume
Character of noise from source	Steady, broadband, narrowband or discrete frequency	Any, but no isolated bursts	Any, but no isolated bursts

Table 1 Overview of the ISO reverberation room standards

PULSE template for high-frequency sound power

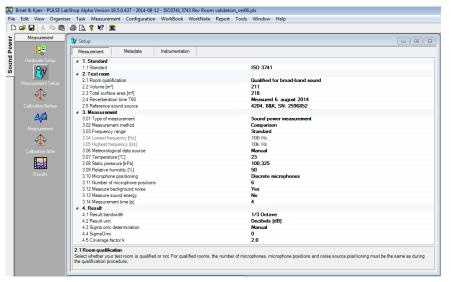
Type 7884 also includes a PULSE LabShop template that manages the measurement of high-frequency noise using measurement methods described in ISO 9295 and calculates the guaranteed sound power level for each item tested. The template supports the four measurement methods used to measure sound power at high frequencies that are described in ISO 9295: reverberation time method, air absorption method, reference sound source method and free-field method. These methods complement the method described in ISO 3741.

Software user interface

When you select the desired measurement method in the Setup task, the template automatically adjusts to show only the applicable setup parameters. The software then leads you through all the steps necessary to fulfil the requirements of the chosen standard by means of a task list. The tasks are arranged logically to provide an intuitive user interface. You can export results to Microsoft[®] Excel[®] for report generation. When you combine these results with results from the Sound Power in Reverberation Rooms template, you will have a report that covers both high and low frequency ranges.

Graphical features, such as pop-up text, colour coding and warnings, allow quick updates on measurement status, determination of pending actions, and validation of specific parameters within the standard. The flexibility of the program allows you to skip repetitive tasks.

Fig. 1 Interactive reverberation room template: use Measurement Setup to select the required standard, configure the measurement, select calculation parameters and determine measurement uncertainty



Method

Fig. 2 The bookkeeping of the various measurements is clearly shown by means of colour codes, icons and tabulated values

Measurement 1 Source position 1 Source position 2 Source position 3 Source position 4	Measurement 1 > Source				
	Position	Signal	Backgound [dB]	Reference (dB)	Source [dB]
	Microphone 1	Signal 01	34,6		33.9
	Mcrophone 2	Signal 02	34,9		34.2
	Microphone 3	Signal 03	35,2		34,8
	Microphone 4	Signal 04	34,4		34,1
	Microphone 5	Signal 05	28,5	-	27,9
	Microphone 6	Signal 06	34,6		34.0
	Mcrophone 7	Signal 01	34,6		33,9
	Microphone 8	Signal 02	34,9		34.2
	Mcrophone 9	Signal 03	35.2		34.8
	Microphone 10	Signal 04	34,4		34,1
	Mcrophone 11	Signal 05	28,5		27,9
	Microphone 12	Signal 06	34.6		34.0

Sound power is determined from sound pressure measurements obtained from a distributed set of microphones in the test environment. Depending on the actual situation, sometimes multiple microphone positions as well as multiple source positions have to be measured. To correct for the influence of the test environment, multiple measurements may have to be made with several positions of a reference sound source. Another possibility is that the reverberation time can be measured and stored in the measurement project. Type 7884 provides you with a clear indication of the status of the measurement by means of a colour-coded user interface.

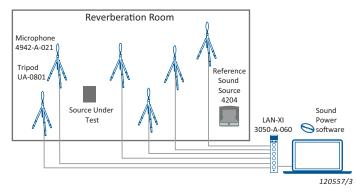
Req-X during high-frequency sound power determination

It is recommended that the microphone you use for measurements of high-frequency sound power has a flat frequency response over the range in which you are measuring. To ensure this, use the Req-X task of Type 7888 to apply a correction to your microphone's frequency response.

Typical setup

To measure the sound pressure levels, either a set of microphones or a single rotating microphone may be used.

Fia. 3 Typical setup for determination of sound power in reverberation rooms according to ISO 3741

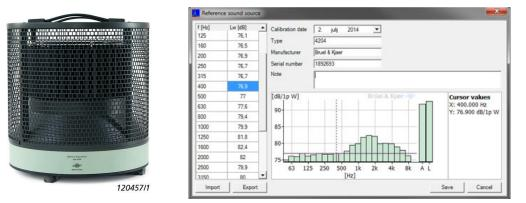


Setup with high-frequency sound power determination 1/2" Diffuse-field TEDS Microphone Type 4942-A-021 is recommended for making measurements using Type 7888 because of its flat frequency response over the desired frequency range. The microphone can be used with Input Module LAN-XI 51.2 kHz Type 3050 which includes Front Panel UA-2100.

Type 7884 supports configurations that use, for example, more microphones, other measurement surfaces, booms, or a reference sound source.

Measurements of discrete tones are performed in the 1/12octave. If a reference sound source is used, it requires calibration in the 1/12-octave.

Fig. 4 Calibration data for Reference Sound Source Type 4204 used to measure environmental corrections (left), are imported into Type 7884 (right)



Specifications – PULSE Sound Power in Reverberation Rooms Type 7884

A Windows[®]-based application for use with PULSE LabShop. The software is delivered via DVD or USB

System

SYSTEM REQUIREMENTS

- Microsoft[®] Windows[®] 10 Pro or Enterprise (x64) with either Current Branch (CB) or Current Branch for Business (CBB) servicing model
- Microsoft[®] Office 2016 (x32 or x64) or Office 2019 (x32 or x64)
- Microsoft[®] SQL Server[®] 2017

NOTE: Microsoft SQL Server 2017 Express is included in the installation

RECOMMENDED SYSTEM CONFIGURATION

- Intel[®] Core[™] i9, 3 GHz processor or better
- 32 GB RAM
- 1 TB Solid State Drive (SSD) with 100 GB free space, or better
- 1 Gbit Ethernet network
- Microsoft[®] Windows[®] 10 Pro or Enterprise (x64) with CB
- Microsoft[®] Office 2019 (x32)
 Microsoft[®] SQL Server[®] 2017
- Screen resolution of 1920 × 1080 pixels (full HD)

FRONT END

The software automatically detects the front-end hardware connected and configures the system. If IEEE 1451.4 capable transducers (with standardized TEDS) are being used, these are also detected and attached automatically to the correct channel of the input module. For information about LAN-XI hardware, see product data BP 2215

OPTIONAL SOFTWARE FOR ADDITIONAL CAPABILITIES

- BK Connect[®] Data Viewer Type 8400
- BK Connect Hardware Setup Type 8401
- BK Connect Data Processing Type 8403

Calibration

Use PULSE LabShop's integrated Calibration Master, which initiates microphone calibration while you move the calibrator from one microphone to the next. The full calibration history for a transducer can be retained in the Transducer Database, which allows monitoring calibration data variations over a period of time

SPW Reverberation Room (PULSE Template)

Provides measurement and calculation procedures for the determination of the sound power of noise sources using sound pressure, as described in the following international standards

STANDARDS

ISO 3741: 2010 Determination of sound power levels and sound energy levels of noise sources using sound pressure. Precision methods for reverberation test rooms

ISO 3743-1: 2010 Determination of sound power levels of noise sources using sound pressure. Engineering methods for small, movable sources in reverberant fields. Part 1: Comparison method for a hard-walled test room ISO 3743-2: 2018 Determination of sound power levels of noise sources using sound pressure. Engineering methods for small, movable sources in reverberant fields. Part 2: Methods for special reverberation test rooms

^{*} A dedicated data acquisition network (LAN or WAN) is recommended. A network that only handles data from the front end improves the stability of the data

SUITABLE TEST ENVIRONMENTS

Reverberation rooms as specified in ISO 3741

· Reverberant fields as specified in ISO 3743-1 or ISO 3743-2

MEASUREMENT

$L'_{p(B) ij}$	time-averaged sound pressure level produced by the background noise
1'	time-averaged sound pressure level from the reference

- ^{L'}p(R) ij sound source
- time-averaged sound pressure level from the noise $L'_{p(S) ij}$ source under test
- · All quantities are measured in 1/3-octave band for any range with nominal mid-band frequencies from 50 Hz to 10 kHz or in 1/1-octave band for any range with nominal mid-band frequencies from 125 Hz to 8 kHz
- · A-weighted values calculated from 1/1-octave or 1/3-octave values as specified in Annex C of ISO 3745: 2012

CALCULATION

K ₁	background noise corrections
^ ₁	Suckground holde concettene

- mean corrected time-averaged sound pressure level from $L_{p(R)j}$ the reference sound source ovesr all source positions
- mean corrected time-averaged sound pressure level from $L_{p(S)i}$ the noise source under test over all source positions
- number of necessary microphone positions or separate NM microphone traverses for each source position
- number of necessary source positions NS
- sound power level in dB under the meteorological L_W conditions at the time and place of the test
- radiation impedance correction to change the actual C_2 sound power relevant for the meteorological conditions at the time and place of the measurement into the sound power under reference meteorological conditions.

VALIDATION

Criterion for background noise Requirement evaluation for additional microphone positions Requirement evaluation for additional source positions

SPW High-frequency Sound Power (PULSE Template)

SUITABLE TEST ENVIRONMENTS

Reverberation rooms as specified in ISO 3741

MEASUREMENTS

- Time-averaged sound pressure levels:
- · Produced by the background noise
- · From the reference sound source
- From the noise source under test
- All guantities are measured in one of the following:
- 1/3-octave band for any range with nominal mid-band frequencies from 50 Hz to 20 kHz
- 1/1-octave band for any range with nominal mid-band frequencies from 63 Hz to 16 kHz
- 1/12-octave band for any range with nominal mid-band frequencies from 50 Hz to 22.4 kHz

A-weighted values calculated from 1/1-octave or 1/3-octave values as specified in Annex C of ISO 3745: 2012

CALCULATIONS

- Background noise corrections
- Mean corrected time-averaged sound pressure level from the reference sound source over all source positions
- · Mean corrected time-averaged sound pressure level from the noise source under test over all source positions
- Sound power level

Ordering Information

Type 7884-X* **PULSE Sound Power in Reverberation Rooms** SOFTWARE MAINTENANCE AND SUPPORT AGREEMENTS M1-7884-X Agreement for Type 7884 RECOMMENDED HARDWARE Type 4942-A-021 1/2" Diffuse-field Microphone, incl. Preamp. Type 2671

Type 4231	Sound Calibrator
Type 3050-A-060	LAN-XI 6-ch. Input Module 51.2 kHz (Mic, CCLD, V)
UA-2101-060	LAN-XI Front Panel, 200 V Microphone

OTHER SOFTWARE AND ACCESSORIES

OTHER SOFTWARE AND ACCESSORIES		
Туре 8400-Х	BK Connect Data Viewer	
Туре 8400-А-Х	BK Connect Data Viewer (advanced)	
Туре 8401-Х	BK Connect Hardware Setup	
Туре 8403-Х	BK Connect Data Processing	
Туре 8403-А-Х	BK Connect Data Processing Specialist	
Type 4204	Reference Sound Source	
Туре 3923	Rotating Boom	
UA-0801	Lightweight Tripod	

 O Hottinger Brüel&Kjær A/S. All rights reserved
 O 2020-12 BP 2519 – 17

X is the licence type. X = N, where the licence is node-locked to PC host ID or dongle; or X = F, where the licence is floating, that is, shared via a licence server

Skodsborgvej 307 · DK-2850 Nærum · Denmark Telephone: +45 77 41 20 00 · Fax: +45 45 80 14 05 www.bksv.com · info@hbkworld.com Local representatives and service organizations worldwide

To learn more about all HBK offerings, please visit hbkworld.com

Although reasonable care has been taken to ensure the information in this document is accurate, nothing herein can be construed to imply representation or warranty as to its accuracy, currency or completeness, nor is it intended to form the basis of any contract. Content is subject to change without notice – contact HBK for the latest version of this document.

Brüel & Kiær and all other trademarks, service marks, trade names, logos and product names are the property of Hottinger Brüel & Kjær A/S or a third-party company.

