# PRODUCT DATA

### Heavy-duty Impact Hammers Types 8207, 8208 and 8210

#### Uses

- · Impact-force measurements on medium to very large structures
- Measurement of frequency response functions using impact excitation techniques
- As part of a dynamic structural testing system for modal analysis and prediction of structural response

#### **Features**

- Robust construction
- 1-, 3- and 12-pound versions for a variety of structures
- DeltaTron<sup>®</sup> (low-impedance) output
- Four impact tips for controlling frequency response and impulse
- Supplied in easily transportable carrying case



#### Description

The heavy-duty impact hammers are designed to excite and measure impact forces on medium to very large structures. An accelerometer (or laser velocity transducer) is used to measure the response of the structure. By using an FFT analyzer, such as the PULSE<sup>TM</sup> system, the frequency response function and mode shapes of the test structure can then be derived.

#### **Characteristics**

The hammers have built-in electronics. The sensitivity is expressed in terms of voltage per unit force (mV/N or mV/lbf). All types feature a BNC connector at the bottom of the shaft. Each hammer is supplied with four interchangeable impact tips to control the amplitude and decay of the impact and frequency response. The hammers must never be used without an impact

tip. The sensor housing is made of stainless steel and is permanently attached to the hammer.

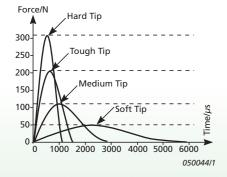
#### Calibration

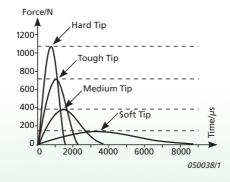
The hammers are supplied with individual calibrations of their sensitivity.

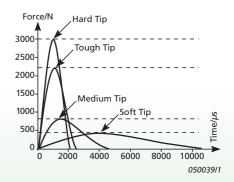
#### **Versions**

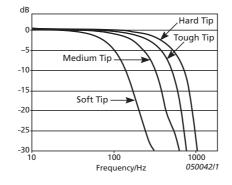
- Type 8207: 1-pound head for exciting medium size structures such as machinery and larger auto frames.
- Type 8208: 3-pound head for exciting large structures such as pipelines, storage tanks and concrete castings.
- Type 8210: 12-pound head for exciting very large structures such as buildings, bridges and ships.

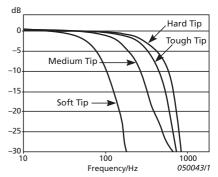
Fig. 1 Impulse shapes of the hammers showing the shape as a function of used impact tip. From left to right Type 8207, 8208 and 8210











## Specifications – Heavy-duty Impact Hammers Types 8207, 8208 and 8210

	Units	8207	8208	8210
Dynamic Characteristics	•			
Sensitivity (typical)	mV/N (mV/lbf)	0.225 (1)		
Full Scale Force Range Compression	kN (lbf)	22.2 (5000)		
Linear Error at Full Scale	% full scale	<±2		
Electrical Characteristics				
Full Scale Output Voltage	V	±5		
DC Output Bias Voltage	V	+9 to +12		
Output Impedance	Ω	<100		
Power Supply	mA	2 to 20		
Voltage Range	V DC	+18 to +30		
Environmental Characteristics				
Temperature Range	°C (°F)	-73 to +60 (-100 to +140)		
Max. Force Compression	kN (lbf)	44.4 (10000)		
Physical Characteristics				
Overall Length	cm (in.)	30 (11.7)	39 (15.2)	90 (35.3)
Effective Seismic Mass	kg (lb.)	0.45 (1)	1.36 (3)	5.44 (12)
Sensor Housing Material		17-4 stainless steel		
Connector		BNC		

All values are typical at 25°C (77°F) unless measurement uncertainty is specified

#### **COMPLIANCE WITH STANDARDS**



Compliance with EMC Directive and Low Voltage Directive of the EU



Compliance with the EMC requirements of Australia and New Zealand

#### **Ordering Information**

Types 8207, 8208, and 8210 include:
Carrying Case
Calibration Chart
Soft Impact Tip (Brown)
Medium Impact Tip (Green)
Tough Impact Tip (Red)
Hard Impact Tip (Black)
PVC Insulated Cable, 10–32 UNF to BNC
Connector, 5 m (16.4 ft)

## Plug Adaptor, BNC/10-32 UNF OPTIONAL ACCESSORIES\*

AO-0531-D-050 70°C, Insulated Single Screen Flexible Cable, 10-32 UNF to BNC, 5 m (16.4 ft) JP-0145 Plug Adaptor, BNC/10-32 UNF UA-2057 Set of four Impact Tips for Impact Hammer Type 8207 UA-2058 Set of four Impact Tips for Impact Hammer Type 8208 UA-2060 Set of four Impact Tips for Impact Hammer Type 8210\* ZZ-0245 In-line TEDS Adaptor, 10-32 UNF to 10-32 UNF

Brüel & Kjær reserves the right to change specifications and accessories without notice. © Brüel & Kjær. All rights reserved.

Additional accessories and cables are available (see www.bksv.com)